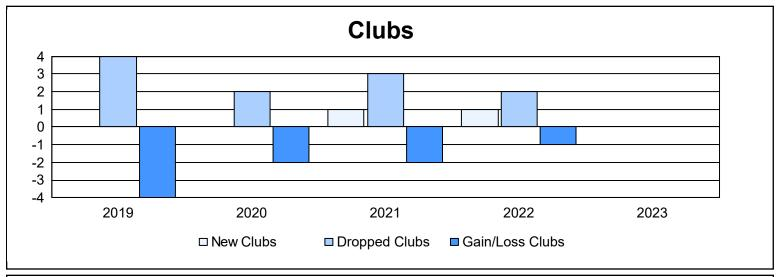
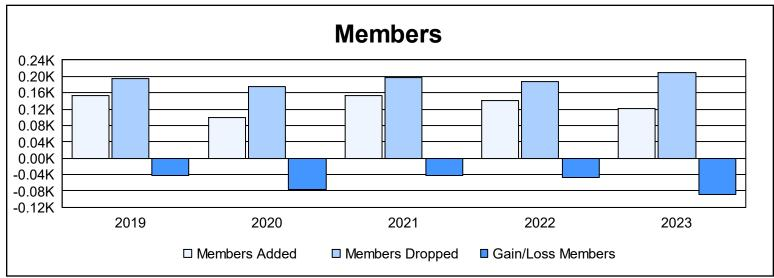
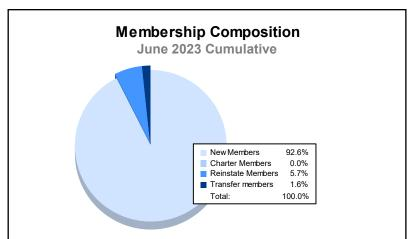
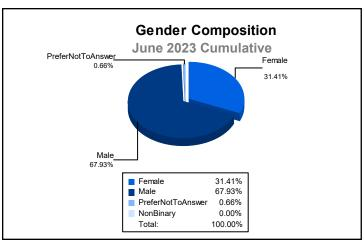
District 13 OH6 As of June 2023 Cumulative

Year	New Clubs	Dropped Clubs	Gain/ Loss Clubs	New Members	Charter Members	Reinstate Members	Transfer Members	Total Member Added	Total Members Dropped	Gain/ Loss Members
2018-2019	0	4	-4	128	0	13	11	152	195	-43
2019-2020	0	2	-2	88	0	7	5	100	176	-76
2020-2021	1	3	-2	115	29	4	6	154	197	-43
2021-2022	1	2	-1	108	22	2	9	141	188	-47
2022-2023	0	0	0	113	0	7	2	122	210	-88
Average	0	2	-2	110	10	7	7	134	193	-59









MBR0065 Page 2 of 2 5/10/2024 0:28:08PM